A Performance Evaluation Architecture for Hierarchical PNNI and Performance Evaluation of Different Aggregation Algorithms in Large ATM Networks

Gowri Dhandapani 07/17/2000



Organization

- PNNI Basics
- Motivation
- Implementation
- Performance Metrics
- Experiments and Results
- Conclusions and Future Work



PNNI Basics

- PNNI (Private Network to Network Interface) is a comprehensive routing and signaling protocol in ATM Networks
 - Link State Routing Protocol
 - Source Routing Protocol
 - Hierarchical Routing Protocol
- Reattempts failed calls using Crankback and Alternate Routing
- As size of the peer group increases, the topology database size and PNNI Data overhead increases. For scalability, peer groups of reasonable size are formed
- Each peer group has complete state information about its own peer group and aggregated information about foreign peer groups

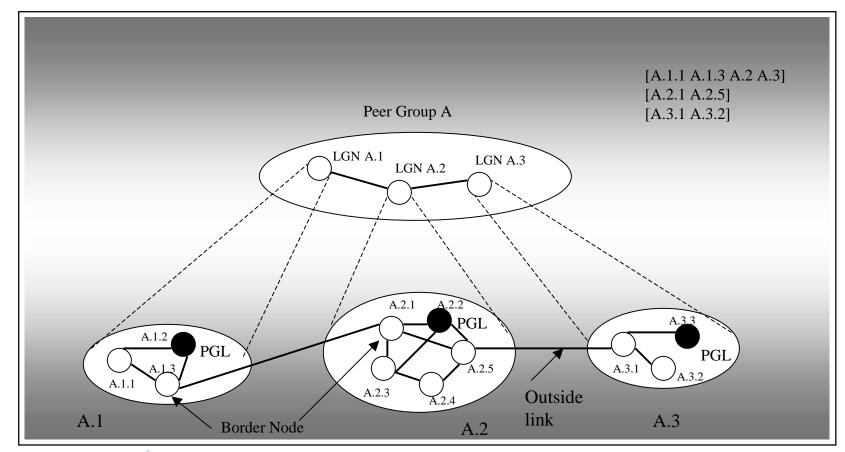


Motivation

- Design and implement Multiple Peer Group functionality in the KUPNNI simulator to study the performance of the PNNI protocol in Hierarchical ATM Networks
- Propose, implement and evaluate different topology aggregation schemes
- Develop a comprehensive simulation tool that can help network engineers evaluate the performance of hierarchical ATM networks before actually deploying them

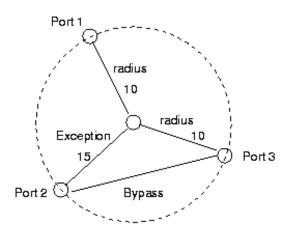


PNNI Hierarchy



Implementation

- Creation of Uplinks
- PGL Nomination and Aggregation Trigger
- Aggregation consists of *Nodal and Link Aggregation*
- Our simulator supports both
 - Simple node representation
 - Complex node representation

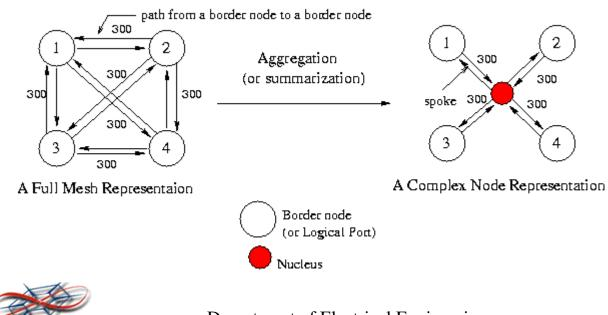




Aggregation

- Nodal Aggregation consists of the following steps:
 - group the network into domains
 - derive the port-to-port distances as a *full mesh*
 - represent the port-to-port distances in a compact way
 - exchange the aggregated information among domains


• Conversion from *full mesh* to *star*





Aggregation (continued)

- The different nodal aggregation schemes implemented are:
 - Full Mesh
 - Symmetric Star
 - Asymmetric Star (Pessimistic, Optimistic, Average)
 - Simple Node Representation
- Link Aggregation is part of constructing the PNNI hierarchy
- Link aggregation summarizes the outside links between peer groups and represents them as logical links in the next higher level in the hierarchy
- The state parameters of the logical link are derived from the underlying physical link Optimistic, Pessimistic or Average values chosen

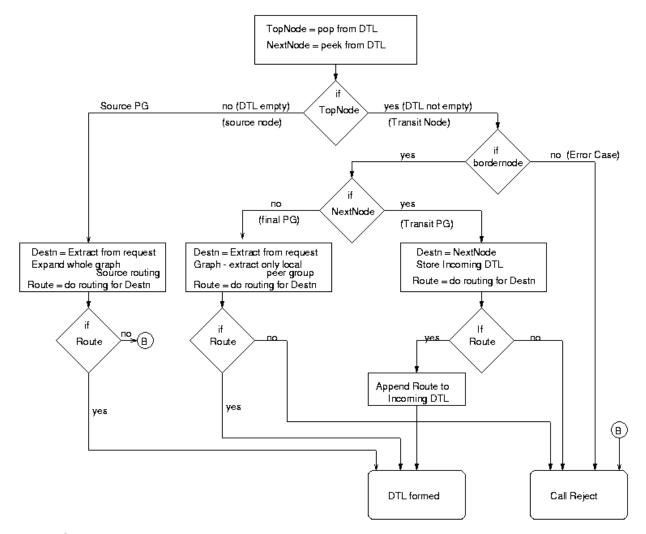


Routing in Hierarchical PNNI

- When a new call request comes, the complex node needs to be expanded in the graph representation of the network for routing
- Source Routing entire graph needs to be constructed
- Transit Routing a subset of PNNI Topology State Element (PTSEs) are extracted from the database and expanded
- The source node gives a hierarchically complete DTL
- Expansion of DTL at the ingress border node of every intermediate and destination peer group
- Reaggregation at periodic intervals



Route Computation Flowchart






Department of Electrical Engineering and Computer Science 10

Performance Metrics

- Average Call Failure Rate $=\frac{\text{Total Number of Rejected Calls}}{\text{Total Number of Requested Calls}}$
- Average Call Setup Time = $\frac{\text{Total Call Setup Time}}{\text{Total Number of Successful Calls}}$
- Link Utilization = $\frac{\text{Used Link Bandwidth}}{\text{Total Link Bandwidth}}$
- Topology Database Size
- Convergence Time
- Aggregation Time
- Volume of PNNI Data



Experiments and Results

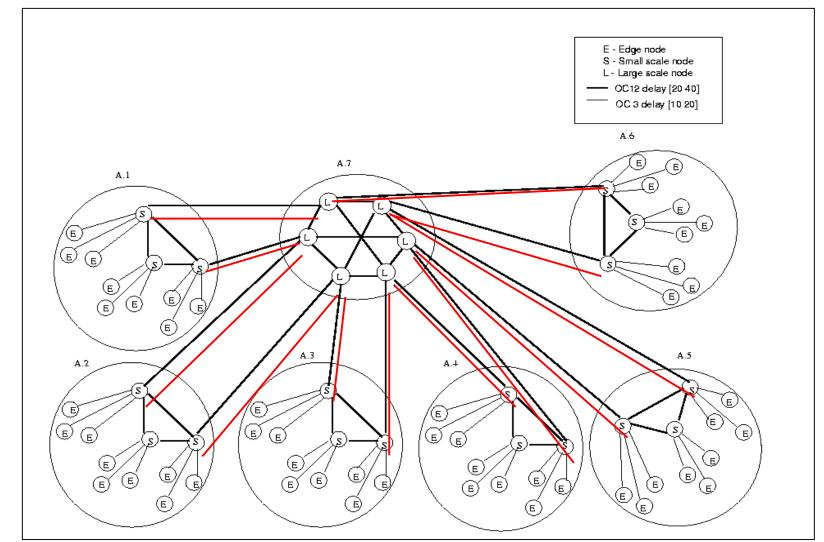


Test Scenarios

- Varying outside connectivity in Edge-Core Topology
- Peer Group Size Studies
- Aggregation Policy Evaluation
- Reaggregation Studies
- Source Routing vs Transit Routing
- Scalability Test



Edge-Core Topology





Department of Electrical Engineering and Computer Science

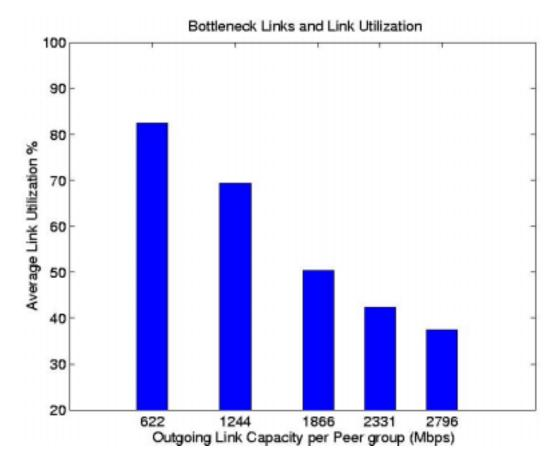
14

Experiment Space for Edge Core Topology

Number of calls per host	100
Total Number of calls	5400
Destinations	Uniformly chosen from all hosts
Call bandwidth	CBR traffic, Uniform, 8-10 Mbps
Call duration	Poisson with mean 60 sec
Call arrival	Poisson with mean 5 sec
Node Representation	Complex with Asymmetric Average
Routing policy	Widest minhop



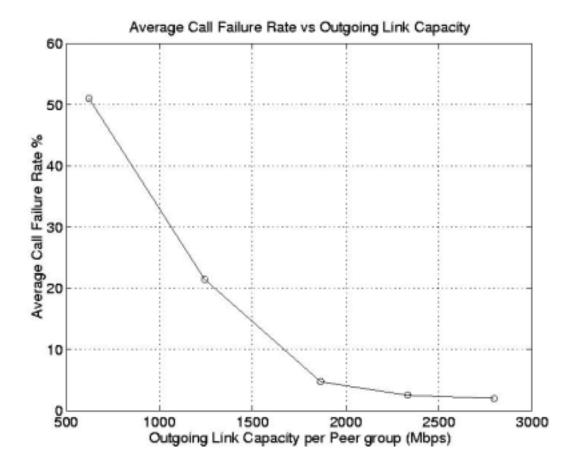
Link Utilization Test




The lesser the outgoing link capacity, the greater the congestion and these links become bottle necks



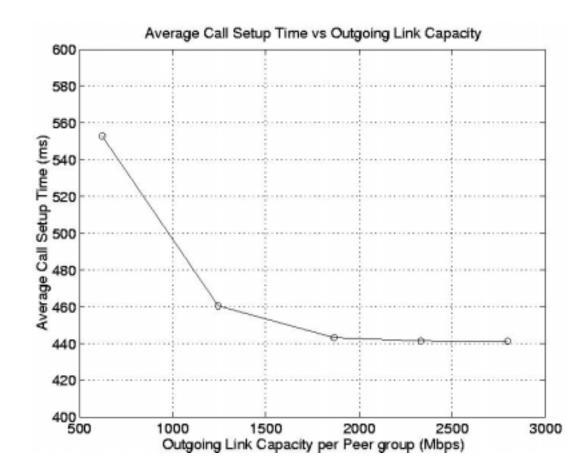
Call Failure Rate vs Outside Connectivity



Call Failure Rate reduces with increase in outgoing link capacity



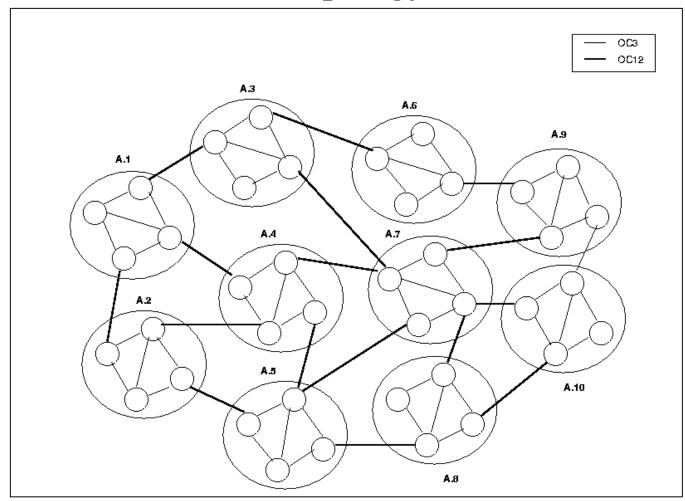
Average Call Setup Time vs Outside Connectivity



Average Call Setup Time reduces with increase in Outside Connectivity



Peer Group Size Studies with Multi Cluster Topology



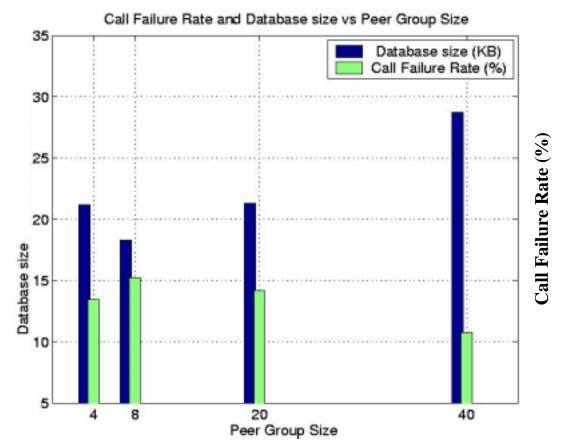


Experiment Space For Peer Group Size Studies

Parameter	Value
Number of calls per host	100
Total number of calls	4000
Destinations	Uniformly selected from all hosts
Call bandwidth	CBR traffic, Uniform 1-8 Mbps
Call duration	Poisson with mean 60 seconds
Call arrival	Poisson with mean 5 seconds
Node Representation	Complex node with Asymmetric Average
Routing policy	Widest minhop



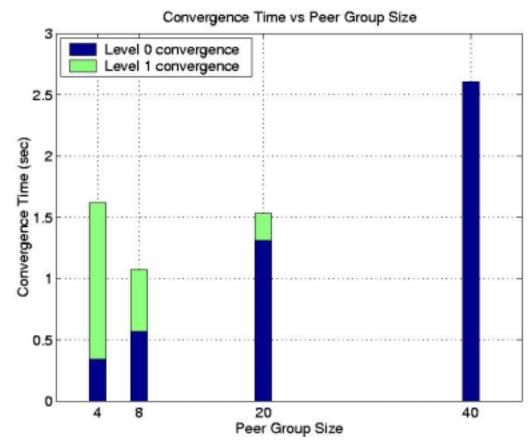
Database Size and Call Failure Rate vs Peer Group Size




The greater the topology database size, the richer the state information and lower the call failure rate



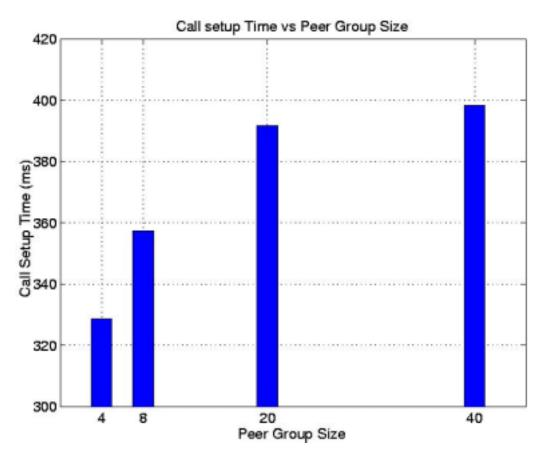
Convergence Time vs Peer Group Size



Convergence Time is highest for a single peer group and is the lowest for a peer group size of 8



Call Setup Time vs Peer Group Size



Call Setup Time reduces as peer group size reduces because the time taken for routing decreases with decrease in peer group size

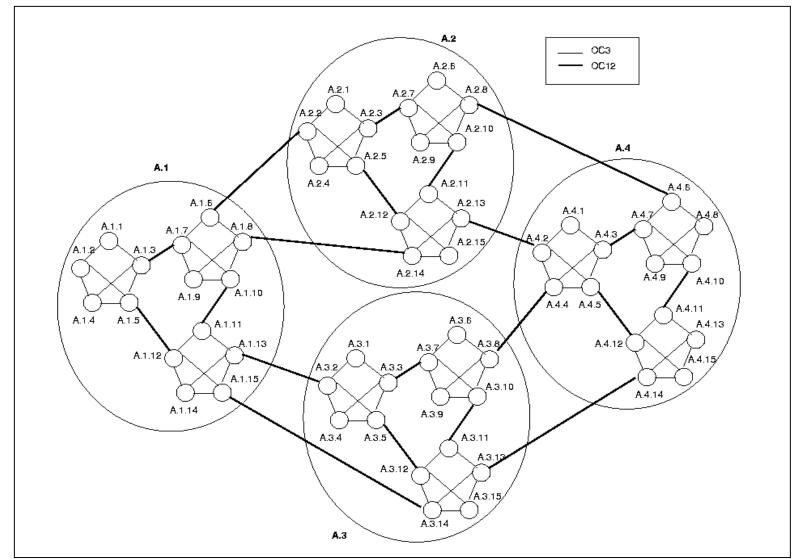


Results from Peer Group Size Studies

- Topology database size reduces with decrease in peer group size up to a point, after that the database size increases
- Call setup times reduce with decrease in peer group size
- Volume of PNNI topology update messages reduces considerably with decrease in peer group size
- Time taken for aggregation reduces with decrease in peer group size
- Call failure rate is directly dependent on the topology database size, the richer the state information, the lower the call failure rate



4-Cluster Topology





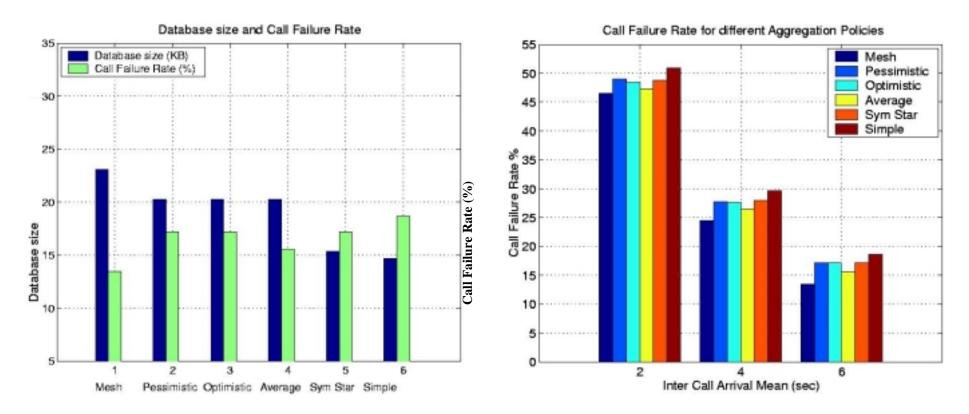
Department of Electrical Engineering and Computer Science 25

Experiment Space For 4-Cluster Topology

Parameter	Value	
Number of calls per host	100	
Total number of calls	4500	
Destinations	Uniformly chosen from all hosts	
Call bandwidth	CBR traffic, Uniform 1-10 Mbps	
Call duration	Poisson with mean 60 seconds	
Call arrival	Poisson with mean 5 seconds	
Routing policy	Widest minhop	



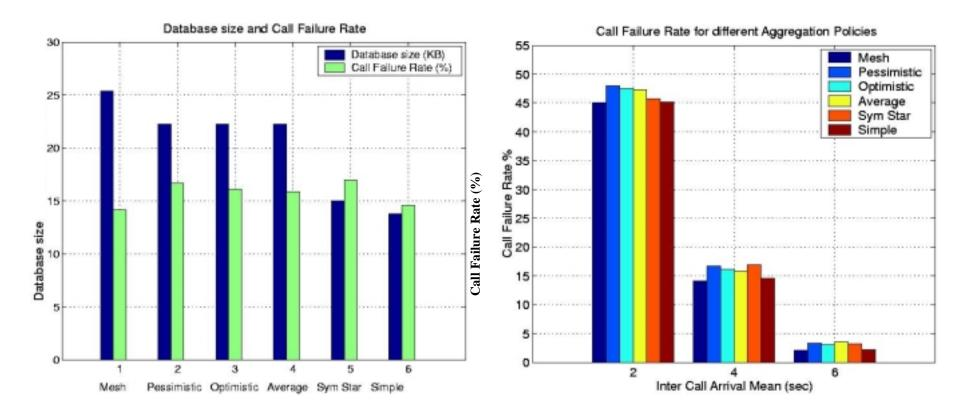
Topology Database Size and Call Failure Rate for Different Aggregation Policies in 4-Cluster Topology



Mesh Representation has the lowest call failure rate and simple representation has the highest call failure rate



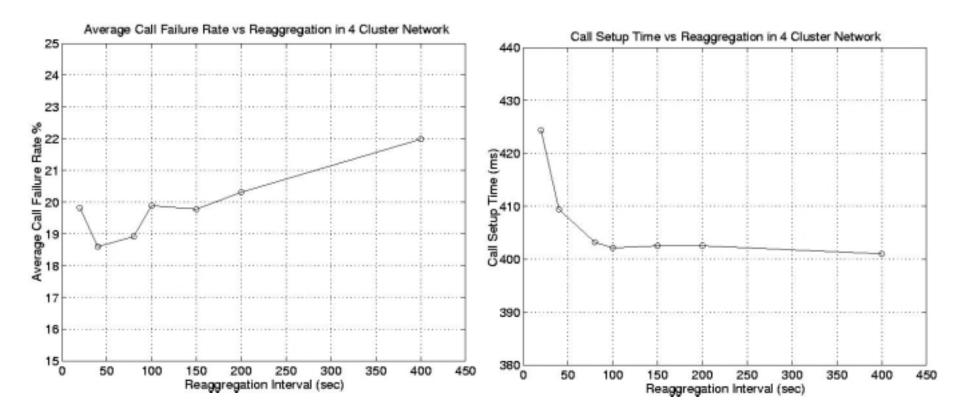
Topology Database Size and Call Failure Rate for Different Aggregation Policies in Edge-Core Topology



Mesh Representation and Simple Representation have almost the same call failure rate.



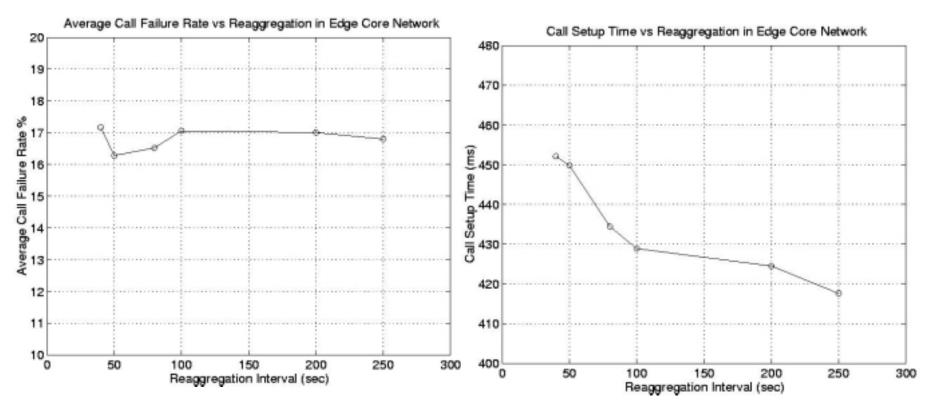
Reaggregation Studies in 4-Cluster Topology



At too small and too large values of the reaggregation timer, call failure rate increases. Call Setup Time and Volume of PNNI data decrease as reaggregation timer increases



Reaggregation Studies with Edge-Core Topology

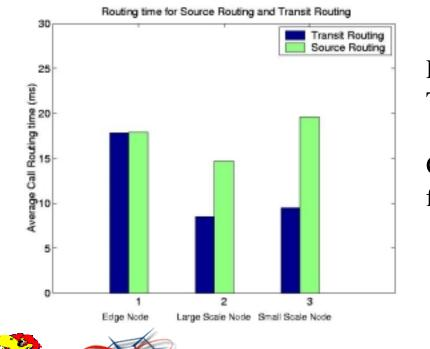


The call failure rate does not vary much with reaggregation intervals, however the call setup time and volume of PNNI data decreases with increase in the reaggregation timer value



Source Routing vs Transit Routing

- Source Routing Entire graph constructed from the database
- Transit Routing The graph constructed from a subset of PTSEs extracted from the database

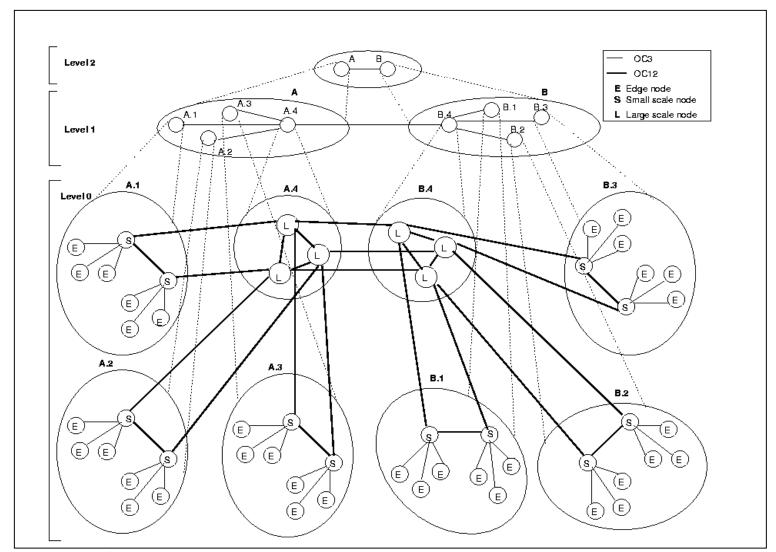


Routing Times and Call Setup Times reduce in Transit Routing

Call Failure Rate decreases slightly for Transit Routing




Scalability Test





Results for Scalability Test

Performance Metric	1 Level	3 Level
Database Size (KB)	27.792	9.28
PNNI Data (KB)	86497.8	9727.52
Call Success Rate (%)	98.58	88.41
Call Setup Time (ms)	438.071	425.607
Convergence Time (ms)	3500	662



Conclusions

- <u>Varying Outside Connectivity</u>
 - Outside links should have sufficient capacity to carry inter peer group traffic and avoid bottle necks
 - As the average outgoing link capacity increases, the average call failure rate and the average call setup time reduces
 - Peer Group Size Studies

As peer group size reduces

- Topology database size reduces up to a certain point
- Volume of PNNI data decreases
- Aggregation time reduces
- Call setup time reduces
- Call failure rate directly depends on the database size



Conclusions (continued)

- Aggregation Policy Evaluation
 - Edge Core Topology
 - Mesh and Simple Representation have almost same call failure rate
 - Routing computation complexity and state information maintained by full mesh representation is highest


4-Cluster Topology

- Mesh is the most accurate and has the least call failure rate but database size is large
- Because of insufficient information, simple representation has high call failure rate and high call setup time
- Asymmetric Average seems to be a good balance between database size and call failure rate



Conclusions (continued)

- Reaggregation has to be done at periodic intervals, but having too small or too large values for the reaggregation timer is not advisable
- Transit Routing at the intermediate and destination peer groups reduces routing time and call setup time
- Single peer group has its advantages in terms of better call failure rate, but is not scalable. Hierarchy gives scalability to the PNNI protocol



Future Work

- Crankback and Alternate Routing
- Advanced Aggregation Algorithms
 - Hybrid Aggregation Algorithm
- Performance of Multiple Criteria Routing Algorithms in Multiple Peer Groups
- Reaggregation based on significant change within the peer group is a good research topic



Thank You

Questions ?

